

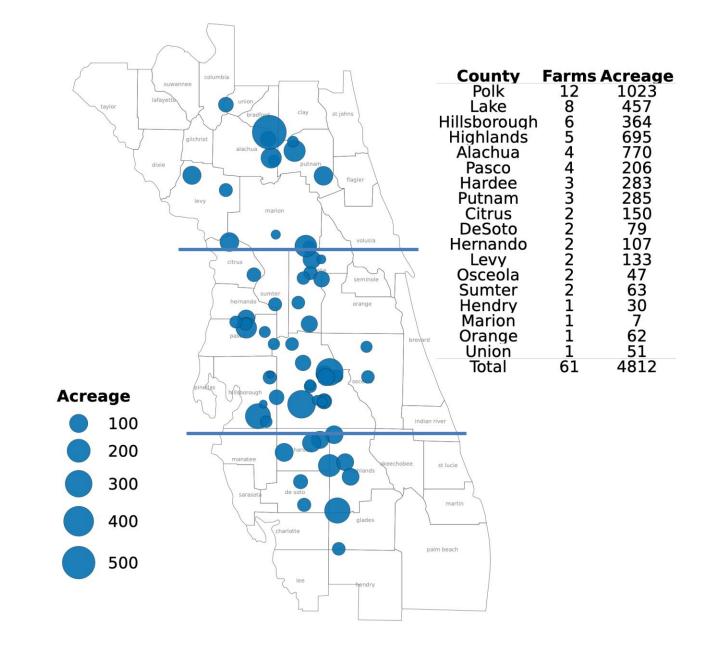




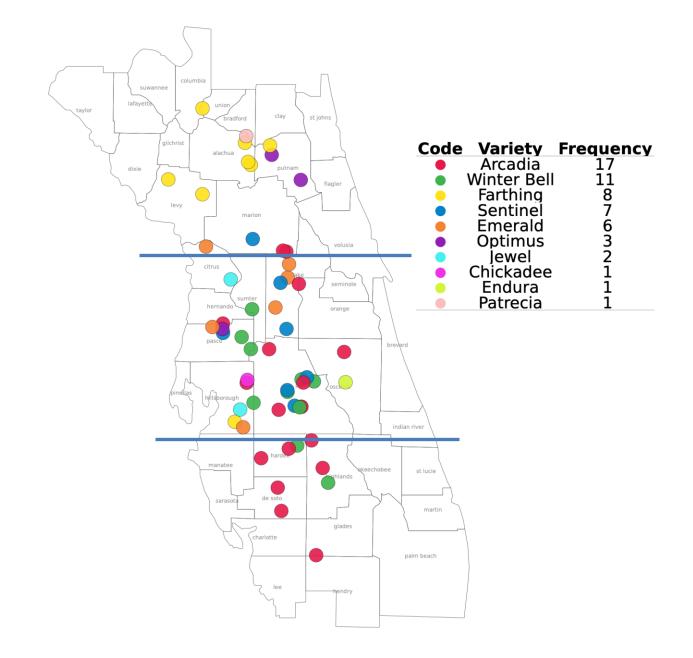
2024 End of Season Data Summary FBGA Fall Meeting

Doug Phillips UF/IFAS Blueberry Extension Coordinator October 24, 2024

Florida Blueberry Farms Surveyed 2024 Season



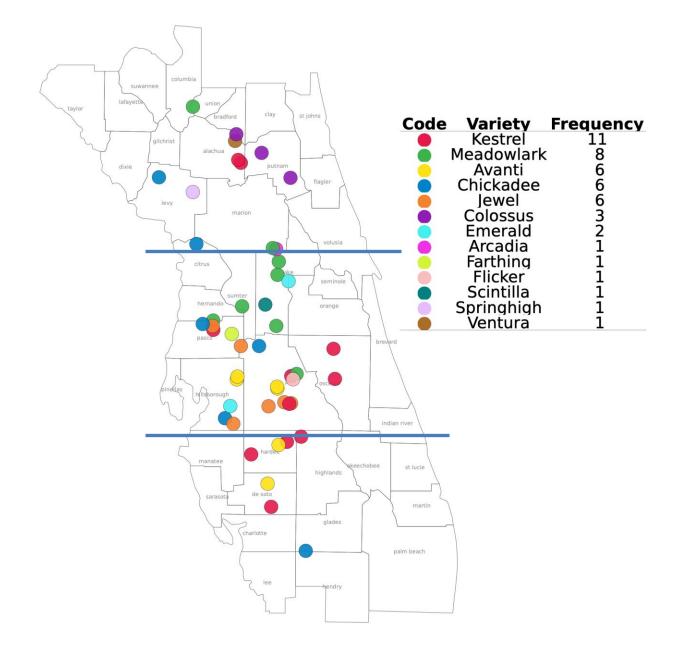
Highest Yielding Varieties Reported by Growers



Highest Yielding Reported by Region

North-Central		Central		South-Central				
Variety	# Farms Present out of 12	Highest Yielding Where Present	Variety	# Farms Present out of 38	Highest Yielding Where Present	Variety	# Farms Present out of 11	Highest Yielding Where Present
Farthing	11 (92%)	64%	Arcadia	31 (82%)	32%	Arcadia	9 (82%)	78%
Optimus	10 (83%)	20%	Emerald	24 (63%)	21%	Winter Bell	3 (27%)	67%
Emerald	3 (25%)	33%	Winter Bell	18 (38%)	50%			
Patrecia	4 (25%)	25%	Sentinel	25 (66%)	24%			
Sentinel	8 (67%)	13%	Jewel	14 (37%)	14%			

Lowest Yielding Varieties Reported by Growers



Lowest Yielding by Region

Central

North-Central

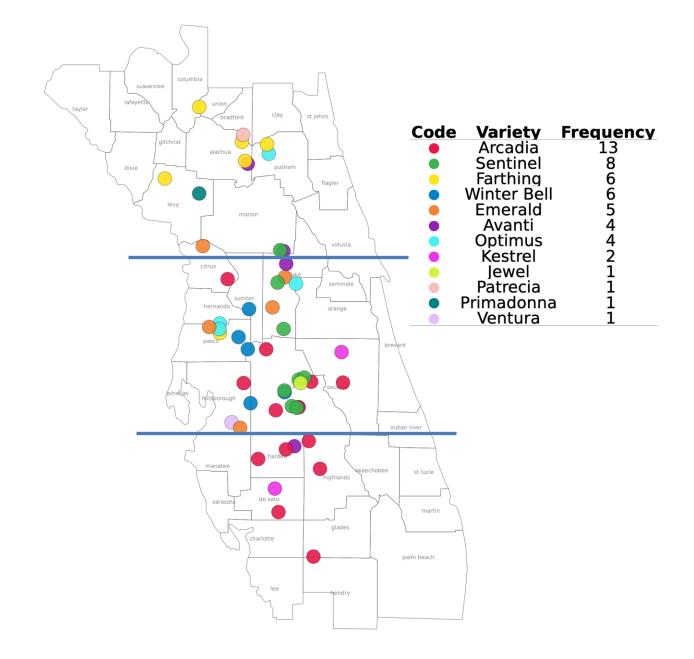
Variety	# Farms Present out of 12	Lowest Yielding
Colossus	4 (33%)	75%
Kestrel	3 (25%)	67%
Chickadee	2 (17%)	100%

Variety	# Farms Present out of 38	Lowest Yielding
Meadowlark	13 (34%)	54%
Jewel	14 (37%)	43%
Kestrel	13 (34%)	38%
Avanti	14 (37%)	29%
Chickadee	7 (18%)	43%
Emerald	24 (63%)	8%

South-Central

Variety	# Farms Present out of 11	Lowest Yielding
Kestrel	5 (45%)	80%
Avanti	8 (73%)	25%

Most Profitable Varieties Reported by Growers



Most Profitable by Region

North-Central

Central

18 (38%)

16 (42%)

14 (37%)

Most Profitable

32%

23%

17%

33%

19%

14%

South-Central

Variety	# Farms Present out of 12	Most Profitable	Variety	# Farms Present out of 38
Farthing	11 (92%)	45%	Sentinel	25 (66%)
Patrecia	4 (25%)	25%	Arcadia	31 (82%)
Optimus	10 (83%)	10%	Emerald	24 (63%)

Winter Bell

Optimus

Avanti

Variety	# Farms Present out of 11	Most Profitable
Arcadia	9 (82%)	67%
Kestrel	5 (45%)	20%
Avanti	8 (73%)	13%

2023 – 2024 Comparison

2023

2024

Highest Yield

- North
- Central
- South

Lowest Yield

- North
- Central
- South

Most Profitable

- North
- Central
- South

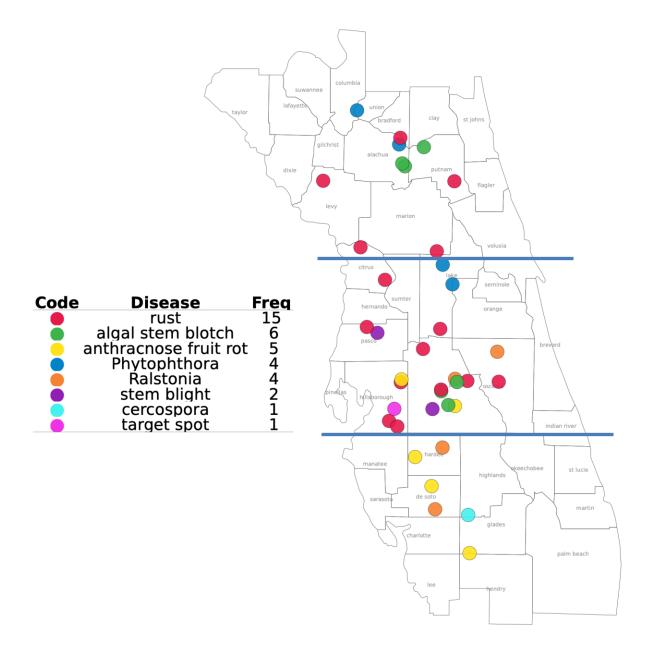
Farthing Arcadia Arcadia

Jewel Kestrel Kestrel Farthing Arcadia Arcadia

Colossus Meadowlark Kestrel

Farthing Emerald Arcadia Farthing Sentinel Arcadia

Most Problematic Diseases Reported by Growers



Significant Diseases by Region

Central

North-Central

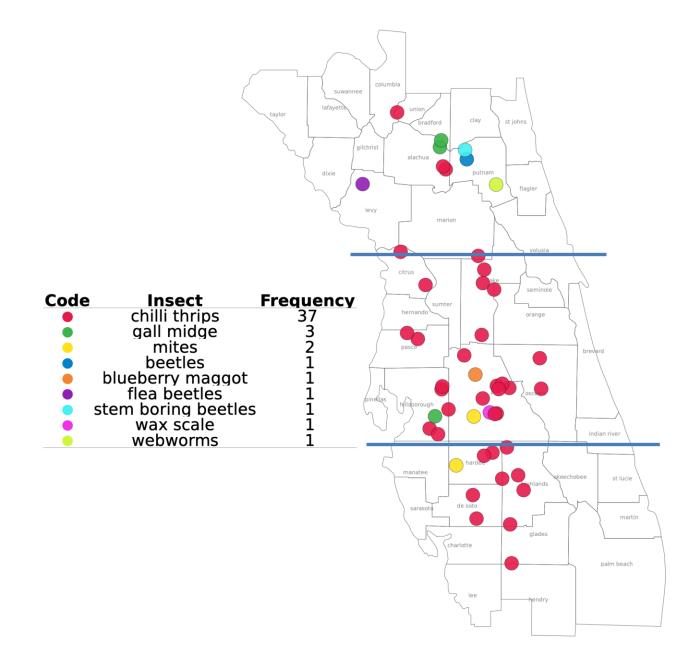
Disease	Freq	% Farms Surveyed
Rust	4	33%
Algal Stem Blotch	3	25%
Phytophthora	2	17%

Freq	% Farms Surveyed
11	29%
3	8%
2	5%
2	5%
2	5%
2	5%
1	3%
	11 3 2 2 2 2 2

South-Central

Disease	Freq	% Farms Surveyed
Anthracnose Fruit Rot	3	27%
Ralstonia	2	18%

Most Problematic Insect Pests Reported by Growers



Significant Insect Pests by Region

North-Central

Pests	Freq	% Farms Surveyed
Chilli Thrips	4	33%
Gall Midge	2	17%
Beetles	2	17%
Flea beetles	1	8%
Webworms	1	8%

Central

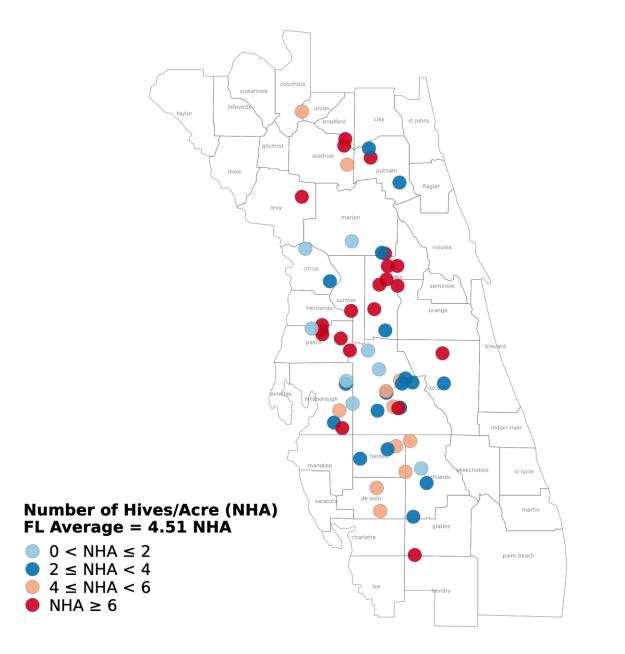
Pests	Freq	% Farms Surveyed
Chilli Thrips	23	61%
Gall Midge	1	3%
Mites	1	3%
Blueberry Maggot	1	3%
Wax Scale	1	3%

South-Central

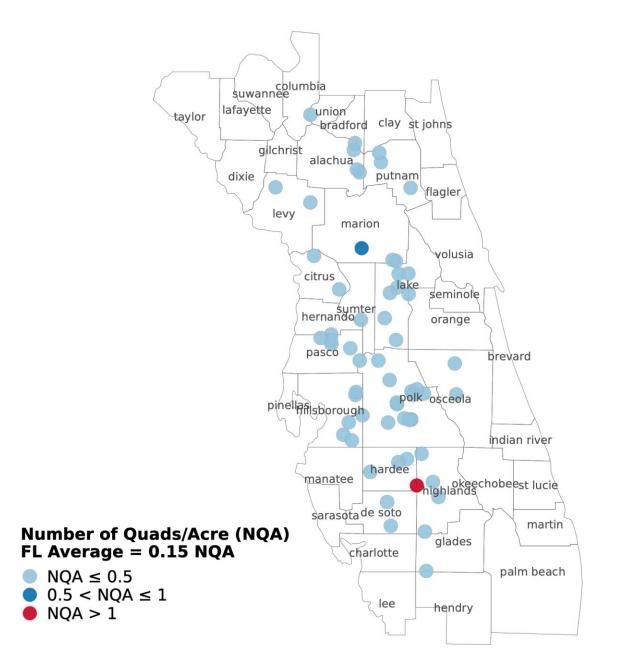
Pests	Freq	% Farms Surveyed
Chilli Thrips	10	91%
Mites	1	9%

2023 – 2024 Comparison		
	2023	2024
Diseases	Rust	Rust
Insect Pests	Chilli Thrips	Chilli Thrips

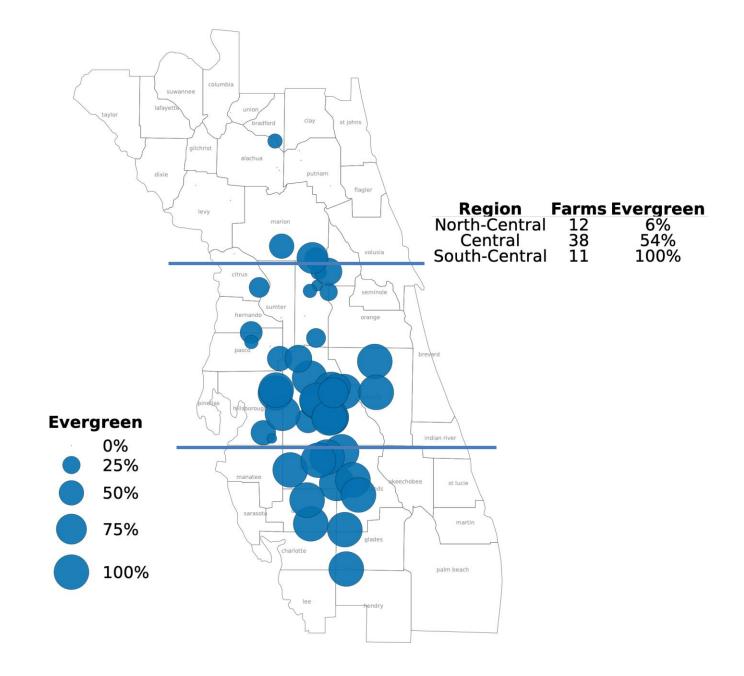
Honey Bee Hives per Acre Reported by Growers



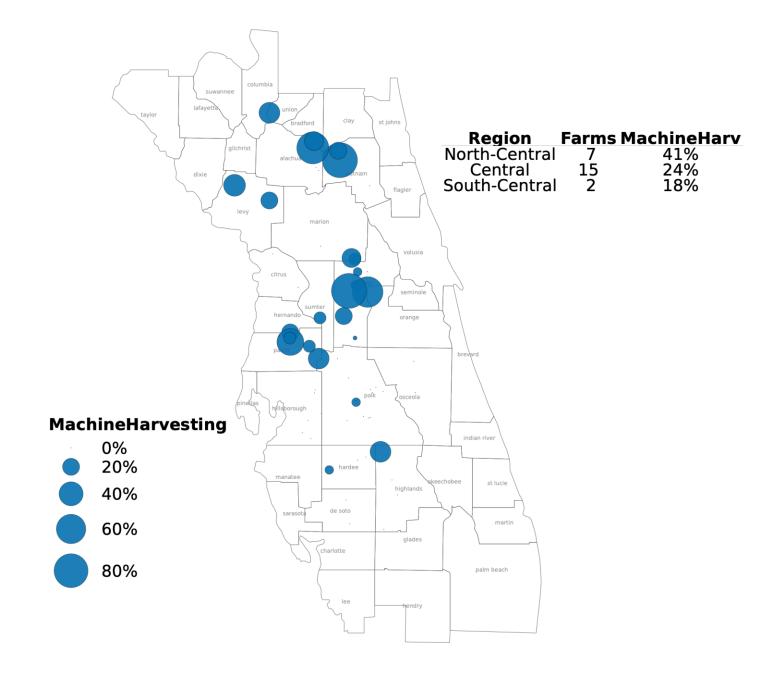
Bumble Bee Quads per Acre Reported by Growers



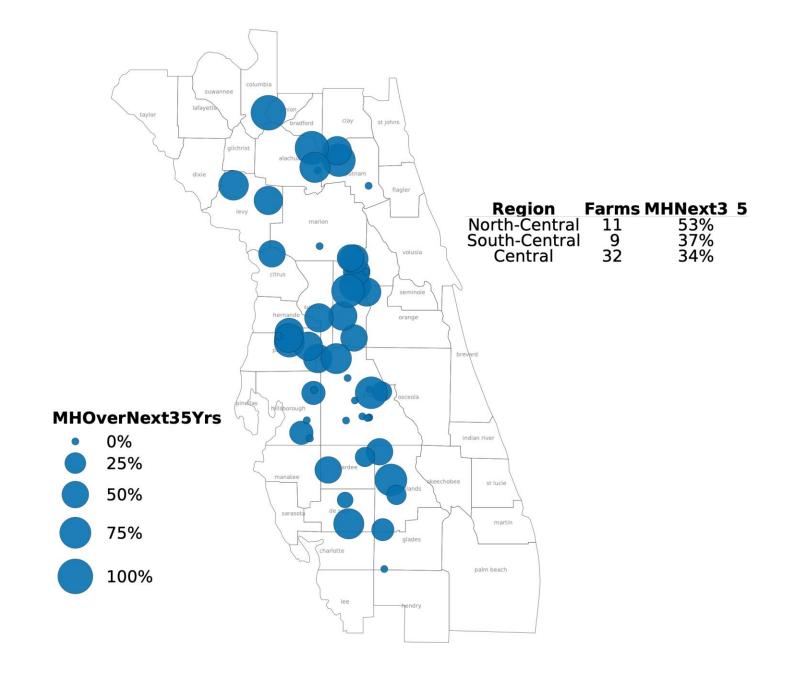
Evergreen Production Reported by Growers



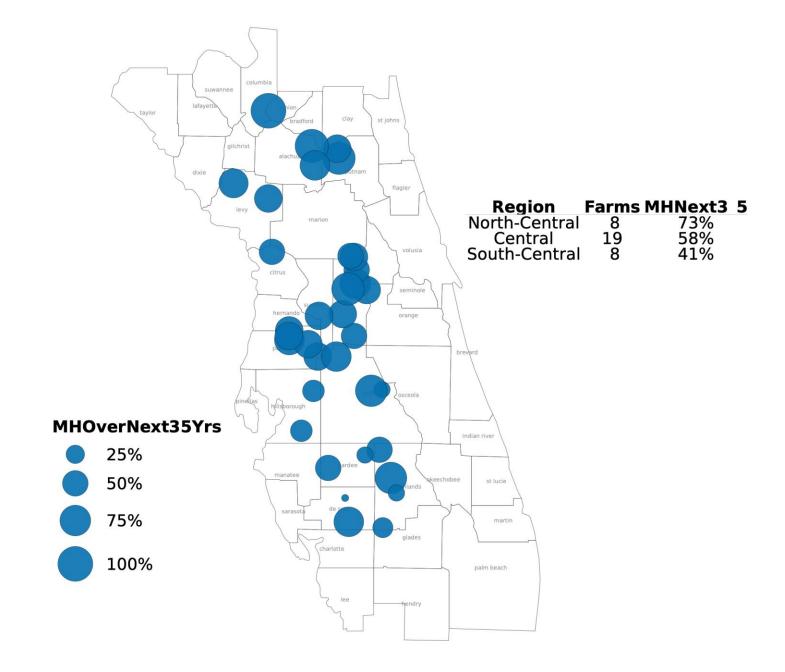
Machine Harvesting Reported by Growers



Expected % Machine Harvesting in Next 3-5 Years



Expected % Machine Harvesting in Next 3-5 Years (Excluding 0%)



Expected Farm Size Over Next 3-5 Years

 Expected to be larger 	19
 Expected to stay the same size 	40
 Expected to be smaller 	1
 Uncertain 	1

Notable Items

- Many growers said the incidence and severity of diseases was less this season, possibly due to a drier harvest season, but rust remains a frequent issue
- Sentinel moved into the top "most profitable" spot in Central Florida
- Fewer farms expected to be larger over the next 3-5 years (19 vs 24), but more farms expected to be the same size (40 vs 24)
- Any questions you would like to see added to the survey for next season?

Grower App Resources

UF Blueberry Growers Guide

- Scouting Guide
- Management calendar
- Cultivars
- Pesticides
- English & Spanish



Blueberry Advisory System

Alerts when the risk of anthracnose fruit rot is increased (moderate or high)



UF Blueberry Breeding Website

2024 season data maps will be available on the UF blueberry breeding website –

www.blueberrybreeding.com/blog

You can also access –

- information and data on UF blueberry cultivars
- all UF EDIS blueberry extension publications

Acknowledgements

- Participating blueberry growers
- Paul Adunola map development
- UF Blueberry Breeding Program for funding this research

UF IFAS

UNIVERSITY of FLORIDA







Questions?

Doug Phillips dal64372@ufl.edu Facebook - @BlueberryUF Twitter - @blueberry_fl Blog – www.blueberrybreeding.com/blog